The PTRE is also available in a PCB and top side Quick Connect terminals option, see the PTRE-T and PTRE-OT for these additional configurations

# 50 Amp Power PCB Relay



1 Form A

(SPST-NO)

TV-5

5 A

2 HP

1 Form B

(SPST-NC)

1.5 HP

1.5 Watt coil with braided copper wire

Voltage

240 VAC

280 VAC

250 VAC

FACTORY RATINGS

Load Type

3,000 Cycles Electric Ballast

6,000 Cycles Motor Load

3,000 Cycles

Lamp

#### **FEATURES**

- Popular Power PCB Relay Footprint T90
- 50 Amp 240 VAC Resistive UL Rating
- 2 HP 250 VAC Rating
- UL Class F Insulation Standard
- Meets UL 508 and UL 873 Spacing with Pin 6 Omitted(1)
- **RoHS Compliant**

c <b>FLL</b> us	E93379 at 40°C	1.5 Watt Version Only(3)
-----------------	----------------	--------------------------

Load Type	Cycles	Voltage	1 Form C		
Load Type	Oyolos	Voltage	NO	NC	
	10,000 @ 40°C(2)	240 VAC/30 VDC	50 A	35 A	
Resistive	50,000 @ 40°C	240 VAC/30 VDC	40 A	30 A	
	250,000 @ 70°C	277 VAC	13 A	_	
	50,000 @ 40°C	125 VAC	1 HP	1/4 HP	

<sup>(1)</sup> With Pin 6 Omitted (-1) Meets UL 508 and UL 873 Spacing - 3.18 mm through Air, 6.36 mm Over Surface

1 Form C (SPDT)

NC

1.5 HP

NO

TV-5

5 A

2 HP

#### **CHARACTERISTICS**

Operate Time	15 ms Max.		
Release Time	10 ms Max		
Insulation Resistance	1,000 MΩ min, at 500 VDC		
	50 Hz 2,500 V 1 Min Between Coil and Contacts		
Dielectric Strength	4,000 V without Pin 6		
	50 Hz 1,500 V 1 min. Between Contacts		
Shock Resistance	200 m/s², 11 ms		
Vibration Resistance	10 - 55 Hz Double Amplitude		

#### **CHARACTERISTICS Continued**

10N		
1.5 W, 2.25 W		
260°C for 5 seconds		
-45°C to 105°C		
85% (at 40°C)		
27 g		
EU RoHS V2, EU REACH V3		

#### ORDERING INFORMATION

Example:	PTRE	-1C	-12	S	Т	-1	-X
Model:	PTRE						
Contact Form:	1A, 1C	-					
Coil Voltage:	5, 6, 9, 12, 15, 24, 48, 110						
Configuration:	S: Sealed						
Contact Material:	T: AgSnO <sub>2</sub> ln <sub>2</sub> O <sub>3</sub> (AgSnO <sub>2</sub> )						
Spacing:	Nil: UL508; 1: UL 508 and UL 873 (Pin #6 Omitted)						
RoHS Compliant:	-X						

Box Quantity: 600; Inner Box 300

PTRE Rev S 11/2022

20550 Commerce Blvd, Rogers, MN 55374 USA

www.PickerComponents.com

1 of 3

<sup>(1)</sup>With Pin 6 Meets UL508

<sup>(2)</sup> TUV Pending

### **COIL DATA**

Coil Voltage		Resistance (Ohms ± 10%)	Must Operate Voltage Max	Must Release Voltage Min.	Coil Power
Rated	Max	(OIIIIS ± 10 /0)	(VDC)	(VDC)	(W)
5	6.5	16.7	3.75	0.5	
6	7.8	24.0	4.5	0.6	
9	11.7	54.0	6.75	0.9	
12	15.6	96.0	9.0	1.2	
15	19.5	150	10.25	1.5	1.5
18	23.4	216	13.5	1.8	
24	31.2	384	18.0	2.4	
48	62.4	1,536	36.0	4.8	
110	143	8,067	82.5	11.0	

#### **NOTES:**

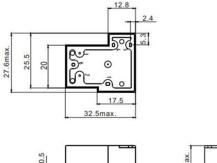
The use of any coil voltage less than the rated voltage will compromise the operation of the relays. Must Operate Voltage and Must Release Voltages are for test purposes only and are not to be used as design criteria.

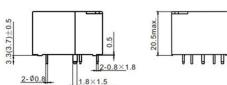
## **CONTACT DATA**

Material		AgSnO <sub>2</sub> In <sub>2</sub> O <sub>3</sub> (AgSnO <sub>2</sub> )		
Initial Contact Resistance		≤ 30 mΩ		
Maximum Switching Voltage		110 VDC, 300 VAC		
Maximum Switching Current		50 A		
Maximum Switching Power		700 W, 12,000 VA		
Service Life	Mechanical	1 X 10 <sup>6</sup> Operations		
	Electrical	1 X 10 <sup>4</sup> Operations (50A/240VAC 40°C)		
		1 X 10 <sup>5</sup> Operations (50A/240VAC 105°C)		

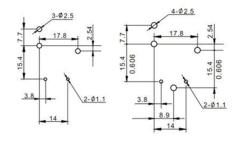
## **DIMENSIONS (mm)**

Knock off nib on top corner for ventilation after soldering and water wash.

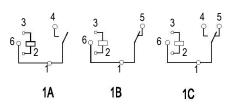




Pin 1 is 1.5 x 1.8 mm Pin 4 is 0.8 x 1.8 mm




# **Wiring Diagrams**



2 of 3



# **T90 Style Relays**





# 50 AMD PTRE 50/35 Amp 1,500 W, 12,000 VA

- · Larger Contacts than PTRD
- Braided Copper Wire Added to Dissipate Heat from Contacts to the Coil Frame and PCB Pins
- 50 Amp 240 VAC 10,000 Cycle UL Resistive Rating
- Class F Material -40° to 125° C Standard



## PTRV 45 Amp 277 VAC 12,500 VA

- >1.8 mm Contact Gap
- 2.25 Watt Coil for Vibration Tolerance
- · Class F Material -40° to 85° C Standard
- Designed for PV Inverter & Motor Control Applications



40 Amp

## PTRD 40/30 Amp 1,200 W, 10,000 VA PTRA AC Coil Options from 12 to 277 VAC

- Larger Contacts than PTRH
- 40 Amp 240 VAC UL Resistive Rating
- 25 Amp 277 VAC 100K Cycles UL Resistive Rating
- Class F Material -40° to 125° C Standard

**30 Amp** 

# PTRH 30/20 Amp 900 W, 7,500 VA

- 30 Amp 277 VAC UL General Purpose Rating
- 30 Amp 250 VAC 100K Cycle UL Resistive Rating
- Class B-40° to 100° C Standard, Optional Class F



# ······ Packaging Options (i.e. PTRH-T)



Dust Cover or Sealed with Scratch off Nib



-T (T2 & T3) with PC Pins and Contact QC



-T (T4 & T5) w/QC Tabs & Mounting Ears



-OT (OT2 & OT3) with PC Pins and Contact QC



-OT (OT4 & OT5) w/QC Tabs & Mounting Ears

